

Required Practicals

Paper One

Making Salts

Key terms

Neutralisation - A chemical reaction of an acid with a base in which a salt and water are formed. If the base is a carbonate or hydrogen carbonate, carbon dioxide is also produced. Filtration - A technique used to separate an insoluble substance in a solvent.

Evaporation - A technique used to separate a soluble substance in a solvent. It involves the solvent's physical change from a liquid phase to a gas phase.

Crystallisation - A technique which follows evaporation, in which a solid in a crystalline structure forms.

Practice exam question

Outline a safe plan the student could use to make pure, dry, crystals of the soluble salt copper sulfate from the insoluble metal oxide and dilute acid.

Link to video of practical



Method and notes

1. Heat the acid gently until it is almost boiling.

2. Use the spatula to add small amounts of the base.

3. Stop adding the base when some of it remains after stirring.

The acid and the base react forming a salt and water. The base is added in excess to ensure all the acid reacts. 4. Filter the contents.

5. Any excess of the base remains as a residue.

6. Pour the contents into an evaporating basin.

The filtrate is an aqueous solution of the salt.

7. Evaporate this gently using a water bath on the tripod and gauze (see diagram). Stop heating once crystals start to form.

8. Transfer the remaining solution to a crystallising dish. Leave this in a cool place for at least 24 hours.

Visual aids:









1. React an acid with an excess of metal, metal oxide, hydroxide or carbonate until no more reacts 2. Filter the mixture to get a solution of the salt with the excess solid left behind

3. Heat the solution to start evaporating the water from the solution. 4. Turn of leave un water ha leaving t

4. Turn of the heat and leave until all of the water has evaporated, leaving the solid salt behind.

Temperature Change

Key terms

Exothermic - A reaction that transfers energy to the surroundings.

Endothermic - A reaction that takes in energy from the surroundings.

Practice exam question

When ammonium chloride is dissolved in water, there is a temperature change.

The water used was at room temperature.

A student added the ammonium chloride to water and stirred the mixture.

a)The water was in a glass beaker. What could the student have used instead of a glass beaker to improve the accuracy? Give a reason why this would improve the accuracy of his results. b)State two control variables the student should keep the same. Give a reason why changing each of these two control variables would affect the temperature change.

Link to video of practical



Method and notes

1. Pour the acid into a polystyrene cup.

2. Stand the cup inside the beaker. This will make it more stable.

A polystyrene cup is used because it is an insulator.

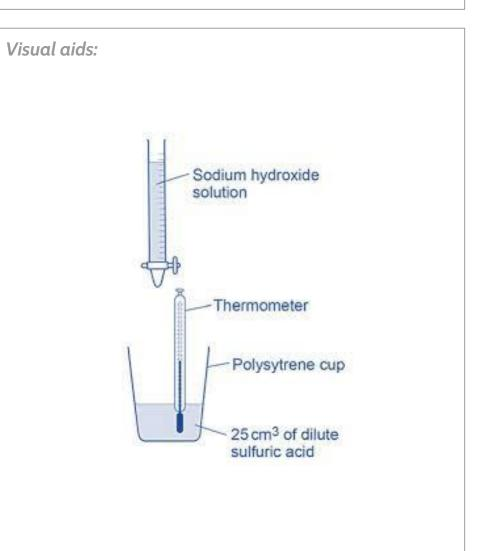
3. Use the thermometer to measure the temperature of the acid and record it.

4. Add a certain volume of base into the cup.

5. Fit the lid and gently stir the solution with the thermometer through the hole.

6. When the reading on the thermometer stops changing, record the temperature.

7. Keep on adding the same volume of base until you reach the number of additions the task asks.





Required Practicals

Rates of Reaction

Key terms

Rate of reaction - how fast a reaction occurs.

Turbidity - The cloudiness of a fluid due to the presence of suspended particles invisible to the naked eye.

Practice exam question

A student investigated the effect of temperature on the rate of a reaction. The student follows the methods described to the left.

a)Explain why the solution goes cloudy.

b)Give two variables the student must control to make the investigation a fair test.

Link to video of practical



Method and notes

1. Add sodium thiosulfate solution into a conical flask and then add water to dilute the solution.

- 2. Put the conical flask on the black cross.
- 3. Add hydrochloric acid into the flask.
- 4. Swirl the flask gently and start the stop clock.

5. Stop the clock when you can no longer see the cross. The solution becomes cloudy due to the presence of solid sulfur.

Alternative method:

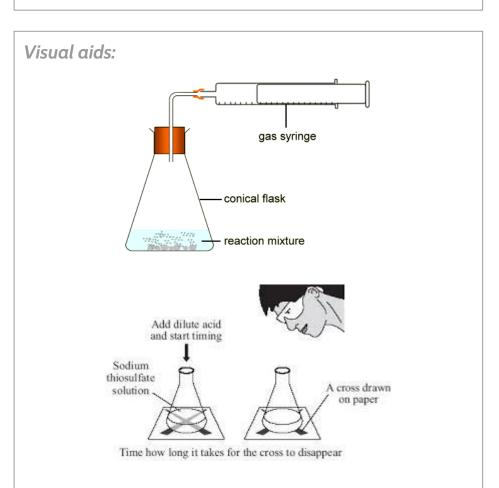
1. Pour the acid into a conical flask.

2. Prepare a water bath using a trough.

3. Fill the other measuring cylinder with water and invert it.

An inverted measuring cylinder or a syringe can be used. 4. Add a strip of magnesium ribbon to the flask, put the bung back into the flask as quickly as you can, and start the stop clock.

5. Record the volume of hydrogen gas given off at suitable intervals and continue until no more gas appears to be given off.



Chromatography

Key terms

Chromatography - The process whereby small amounts of dissolved substances are separated by running a solvent along a material such as absorbent paper.

Rf (retention factor) - A measurement from chromatography. It is the distance a spot of a substance has been carried above the baseline divided by the distance of the solvent front.

Method and notes

1. Use a ruler to draw a horizontal pencil line 2 cm from a short edge of the chromatography paper.

2. Use a glass capillary tube to put a small spot of each of the known colourings (A-D) and then a small spot of the unknown mixture (U).

3. Pour water into the beaker.

Ensure that the pencil line is above the water surface.4. Tape the edge of the chromatography paper to the glass rod and rest the rod on the top edge of the beaker.5. Wait for the water solvent to travel at least three quarters of the way up the paper.

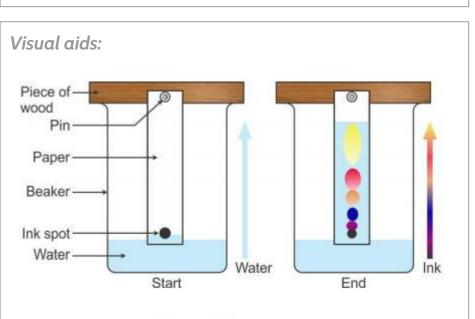
6. Remove the paper. Draw another pencil line on the dry part of the paper as close to the wet edge as possible. This is the distance travelled by the water solvent.

Practice exam question

Plan a chromatography experiment to investigate the colours in an ink.

Link to video of practical





Paper Chromatography

Water Purification

Key terms

Distillation - Separation of a liquid from a mixture by evaporation followed by condensation.

Potable water - Water that is fit to drink.

Practice exam question

Water in Britain is taken from reservoirs to use as drinking water.

What are the two main steps used to treat water from reservoirs?

Give one reason for each step.

Link to video of practical



Method and notes

Step 1

1. Pour a 1 cm depth of the sea water into a test tube. Add a few drops of UI. Using a pH colour chart, match the colour and record the pH.

Step 2

2. Pour drops of the sea water into a watch glass and place it above a beaker acting as a water bath.

3. Allow all the water to evaporate from the watch glass. *Do not let the water bath boil dry.*

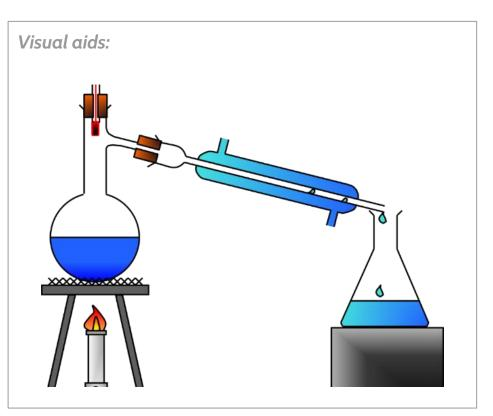
Step 3

4. Add seawater in a conical flask and set up the apparatus for distillation.

5. Place a mixture of ice and water in the beaker surrounding the test tube.

6. Heat the sea water with the Bunsen burner until it starts to boil. Then reduce the heat so that the water boils gently.

7. Distilled water will collect in the cooled test tube.

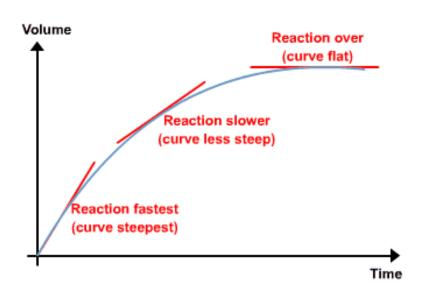


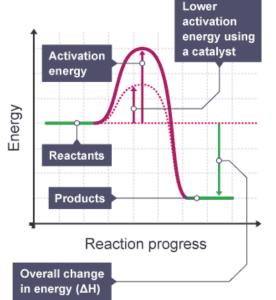
Key Terms

Knowledge Organiser – The Rate and Extent of Chemical Change

Diagrams

| Rate of reaction | The speed at which a reaction takes place. This can be worked out in two ways: |
|-------------------|---|
| | Mean rate of reaction = quantity of reactant used \div time Mean rate of reaction = quantity of product formed \div time |
| | |
| Activation energy | The minimum energy particles must have to react |
| Catalyst | A substance that speeds up a chemical reaction by lowering the |
| Catalyst | activation energy |
| Enzymes | Molecules that act as catalysts in biological systems |
| Closed system | A system where no substances can get in or out |
| Dynamic | System where both the forward and reverse reactions are taking |
| equilibrium | place simultaneously and at the same rate |
| 1 | |





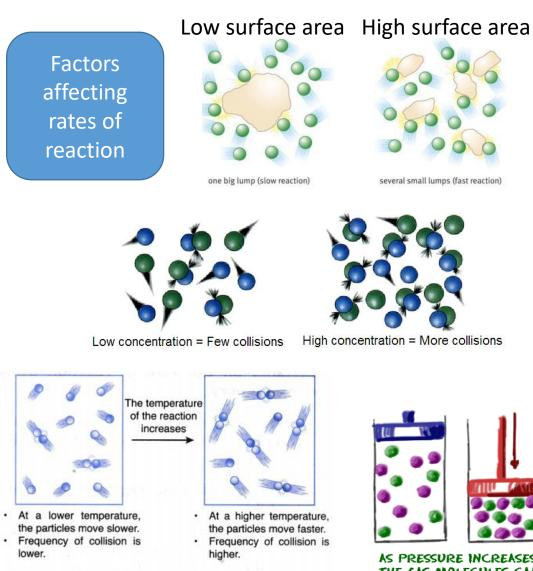
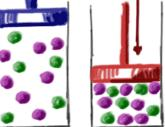
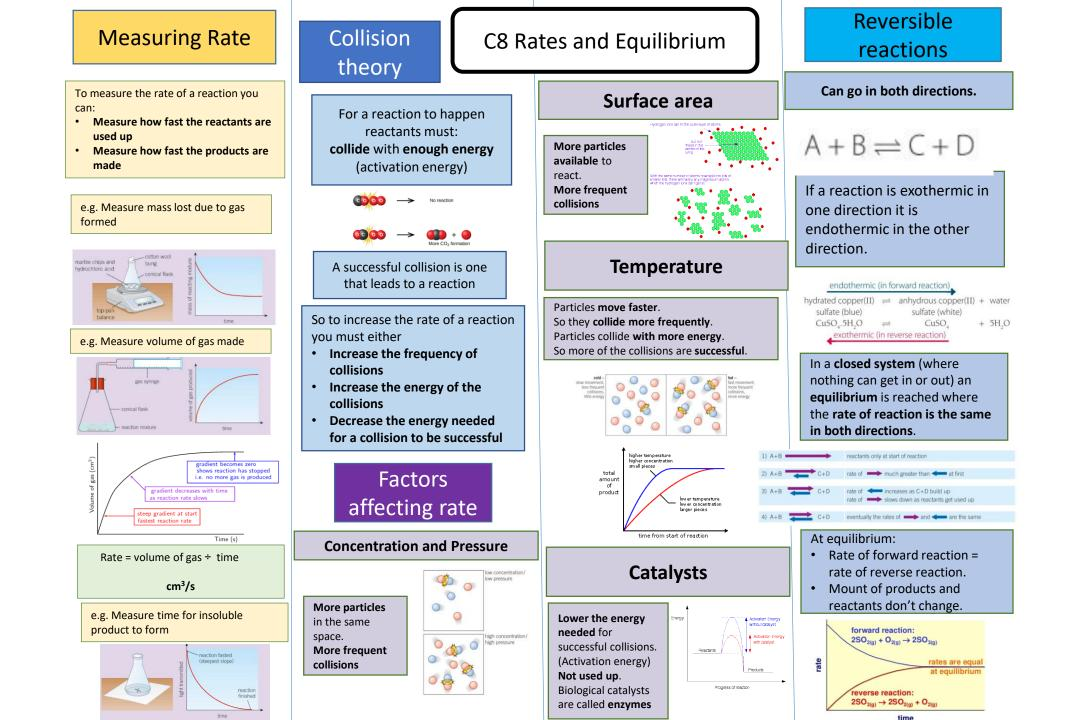


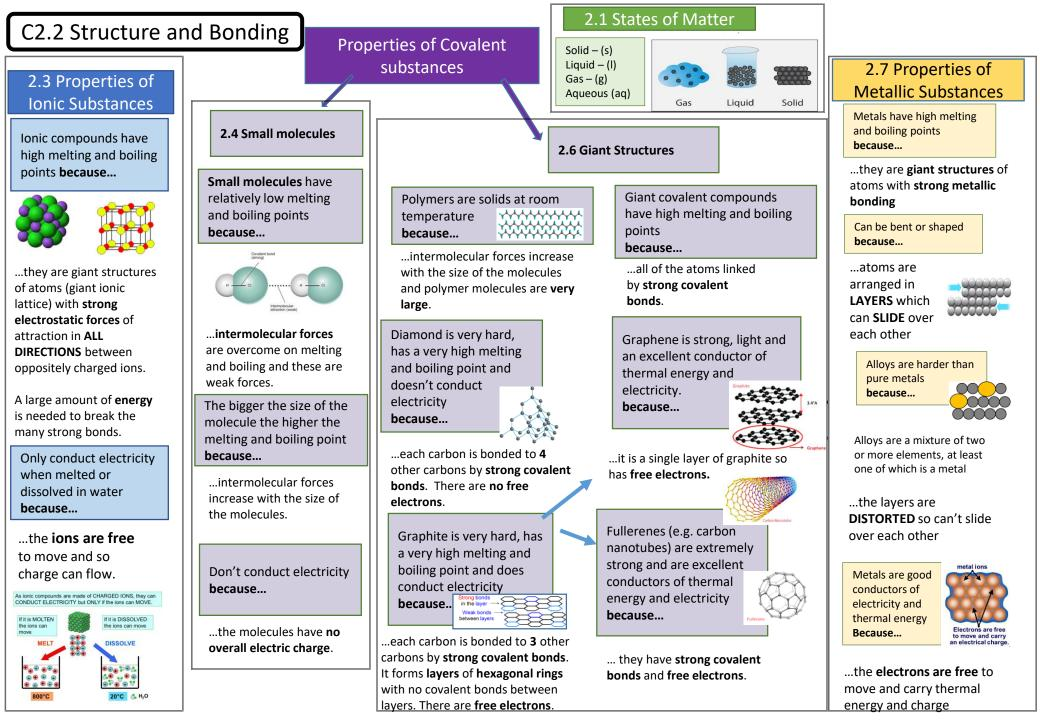
Figure Temperature of a reaction controls the frequency of collision

lower.



AS PRESSURE INCREASES. THE GAS MOLECULES CAN HAVE MORE COLLISIONS.





| 1. | If the size of a small covalent molecule increases, what effect does this have on the boiling points | | |
|-------------------|--|---|--|
| 2. | Explain why ionic compounds have high melting and boiling points | | |
| 3. | Explain wh dissolved ir | y ionic compounds can conduct electricity when melted or n water | |
| 4. | What form | do ionic compounds take? | |
| 5. | How many | covalent bonds are their between atoms in diamond and graphite | |
| 6. | Why is diar | nond hard and has very high melting and boiling points? | |
| 7. | Name three | e | |
| 8. | Why are pu | ure metals soft? | |
| 9. | Why are al | loys harder than pure metals? | |
| 10. | Why are m | etals good conductors? | |
| 11. | Why do small molecules have low melting and boiling points? | | |
| Fullerene | | a form of the element carbon that can exist as cage-like or tubular structures based on hexagonal rings of carbon atoms | |
| Deloca Electro | | bonding electron that is no longer associated with any one particular atom | |
| Giant Giant | Covalent ure | a huge 3D network of covalently bonded atoms | |
| interm forces | olecular | the attraction between the individual molecules in a covalently bonded substance | |
| Diamo | ond | a form of the element carbon where each carbon atom is covalently bonded to 4 others | |
| Graphite | | a form of the element carbon where each carbon atom is covalently bonded to 3 others | |
| Graphene | | a form of the element carbon where each atom is covalently bonded to 3 others AND is only one atom thick | |
| Ionic la | attice | a giant 3D structure of alternating positive and negative ions, held together by strong electrostatic attraction | |

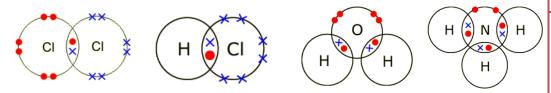
<u>Chemistry Knowledge Organiser</u> <u>C3 - Structure and bonding</u>

Covalent Bonding

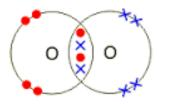
Covalent bonding occurs between non metals. Electrons are shared between the atoms, so that they have a full outer shell. Covalent bonds are strong and require a lot of energy to break. The simplest example is hydrogen: both hydrogen atoms have one electron in their outer shell. Therefore both hydrogen atoms share one electron each, to give them both a full outer shell, we can show this bond on a dot and cross diagram.

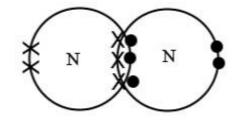
When drawing covalent molecules we use "dot cross diagrams" as we do with ionic compounds. It is important to represent the electrons on one atom with a dot and on the other atom with an X.

The first five examples, **hydrogen**, **chlorine**, **water**, **hydrogen chloride and ammonia** (**NH**₃) all share one electron per atom in a to make a full outer shell of electrons on each atom.



Some atoms need more than one electron to give them a full outer shell, for example oxygen needs 2 electrons to complete its outer shell. Oxygen therefore shares two electrons per atom to **make a double bond.** Nitrogen needs three electrons to complete its outer shell, this forms a triple bond between the two **nitrogen atoms, to make a nitrogen molecule.**

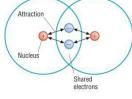




| Key Terms | Definitions |
|---------------------|--|
| Covalent Bonding | Bonding between 2 (or more) atoms where electrons are shared |
| | |
| Molecule | A substance which contains two or more covalently bonded atoms |
| Lone Pair | A pair of electrons that are not part of the covalent bond |

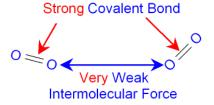
The Nature of a Covalent Bond

Covalent bonds are strong because there is an attraction between the electrons in the covalent bond and the positively charged nucleus. This means a lot of energy is required to break a covalent bond.



Properties of Simple Covalent Compounds

Simple covalent compounds have low melting points and are often gases at room temperature, for **example oxygen and carbon dioxide.** Although the covalent bonds between the atoms are strong, the **intermolecular forces between the molecules are weak. It is very important to remember that covalent bonds are strong but the intermolecular forces are weak**. This means that only a small amount of energy is required to overcome these weak forces.

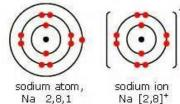


Please see the next page for more properties of covalent compounds.

<u>Chemistry Knowledge Organiser</u> <u>C3 - Structure and bonding</u>

lons

All atoms are more stable with a full outer shell of electrons. Some atoms will lose electrons to get a full outer shell: these are metals. Some atoms will gain electrons to get a full outer shell: these **are non metals**. An ion is an atom with a positive or negative charge, these are formed by an atom gaining or losing electrons. For example, sodium has one electron in it's outer shell, it therefore loses one electron to form a Na⁺¹ ion. We represent ions with square brackets around the ion and the charge in the top right corner.

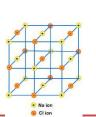


The **group number** indicates how many electrons an atom would have to lose or gain to get a full outer shell of electrons. See below to see what ions different groups form

| Group | What happens to the electrons? | Charge on ions |
|-------|--------------------------------|----------------|
| 1 | Lose 1 | +1 |
| 2 | Lose 2 | +2 |
| 3 | Lose 3 | +3 |
| 5 | Gain 3 | -3 |
| 6 | Gain 2 | -2 |
| 7 | Gain 1 | -1 |

Ionic Lattice

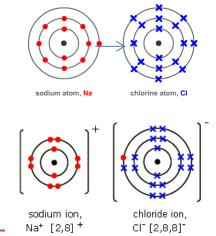
Ionic compounds have **regular structures (giant ionic lattices)** in which there are strong **electrostatic forces** of attraction in all directions between oppositely charged ions.



| Key Terms | Definitions |
|---------------|---|
| Metal | An element which loses electrons to form positive ions |
| Non Metal | An element which gains electrons to form negative ions |
| lon | An atom (or particle) with a positive or negative charge, due to loss or gain of electrons |
| Ionic Bond | A bond formed by the electrostatic attraction of oppositely charged ion |
| Electrostatic | The force between a positive and negative charge. |

Ionic Bonding

When a metal atom reacts with a non-metal atom electrons in the outer shell of the **metal atom are transferred to the non metal atom**. This means the metal has a positive charge and the non metal has a negative charge. This means there is an **electrostatic attraction** between the two ions, this is what forms an ionic bond. Both atoms will have **a full outer shell** (this is the same as the structure of a noble gas) see example below of sodium chloride.

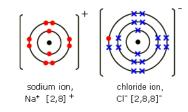


<u>Chemistry Knowledge Organiser</u> C3 - Structure and bonding

Ionic Bonding- Models

There are a number of ways we can represent ionic bonding all; of these have **advantages and limitations.** For example all the diagrams below show ways we can represent **sodium chloride**

1. Dot and cross diagrams- These show clearly how the electrons are transferred. It does not, however, show the 3D lattice structure of an ionic compound or that this is a giant compound.



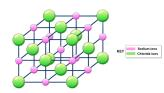
2. 2D ball and stick model of ionic bonding

This has the advantage of showing that electrostatic forces happen between oppositely charged ions in an ionic compound. However, does not show the 3D structure of an ionic compound.



3. 3D Ball and Stick model of ionic bonding

This clearly shows the 3D structure of the **ionic lattice** and how different ions interact with other ions **in all directions** to create an ionic lattice.



| Key Terms | Definitions |
|----------------------|--|
| Ionic Lattice | The regular 3D arrangement of ions in an ionic compound |
| Giant | When the arrangement of atoms is repeated may times, with large numbers of atoms or ions |
| Aqueous | When a substance is dissolved in water |
| Empirical Formula | The simplest ratio of atoms in a compound |

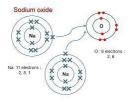
Properties of Ionic compounds

lonic compounds have **high melting points**, **due to strong electrostatic forces between the oppositely charged ions.** This means a lot of energy is required to break these bonds. For example the melting point of sodium chloride is 801 °C.

lonic compounds **do not conduct electricity** as a solid. They **doconduct electricity** if they are dissolved in water (aqueous) or in the liquid state. This is because the ions are free to move, carrying the electric charge.

Empirical Formula of Ionic Compounds

In sodium chloride, 1 sodium atom gives an electron to a chlorine atom, therefore the empirical formula is NaCl. However there are some examples where the ratio of atoms is not 1:1. For example when sodium bonds with oxygen, sodium only wants to lose one electron but oxygen needs to gain two. So you need two sodium atoms for every oxygen so the **empirical formula is Na₂O**.

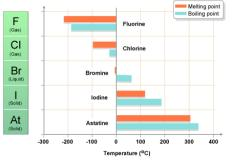


Chemistry Knowledge Organiser C3 - Structure and bonding

Properties of Covalent Compounds-Continued

The size of the intermolecular force between molecules increases as the molecules get larger. This is because a force called the van der Waals force increases (you do not need to know that for GCSE). For example as you go down group 7, the boiling points increase because **the molecules get larger**.

As you can see from the graph below, the boiling point of fluorine is -188°C and is therefore a gas at room temperature, whereas the melting point of astatine is 302°C and is therefore a solid at room temperature. This is because the intermolecular forces between the larger astatine molecules are larger than between the **smaller fluorine molecules**.



As well as having low melting points, covalent compounds **do not conduct electricity.** This is because they have no free electrons or ions and therefore there is nothing to carry the electric charge. Remember pure water does not conduct electricity, only when it has ions dissolved in it will it conduct.

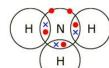
Polymers

Key TermsDefinitionsPolymerA very large molecule, made from monomersRepeating UnitThe shortest repeating section of a polymerIntermolecular
ForcesThe force of attraction between two molecules

Representing Covalent Compounds

Like ionic compounds, there are variety of ways that scientists use to represent covalent compounds.

1. Dot cross diagram



There are two does not show the 3D structure of the molecule and this can be extremely important for scientists.

2. Ball and stick model

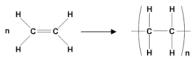




H N H

A ball and stick diagram can either be 2D or 3D. While the 2D version clearly shows which atoms are bonded together, the 3D version gives the scientist more information about the 3D shape and the angles between the bonds of the molecule.

Polymers are large covalent compounds which can be many thousands of atoms in length. They are made from small molecules known as **monomers.** Rather than drawing out all the atoms in a polymer we draw a **repeating unit** which is the structure of the monomer in square brackets, with a n representing a very large number of atoms. Polymers have higher melting points than smaller covalent compounds like carbon dioxide as the intermolecular bonds are stronger. However the bonds are not as strong as they are in ionic or giant covalent compounds so the melting points are lower than those compounds.

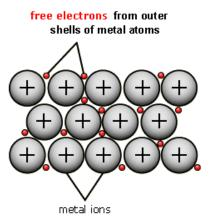


n = a big number of monomers

<u>Chemistry Knowledge Organiser</u> C3 - Structure and bonding

Metallic Bonding

Metals form giant structures. The metal atoms form a regular pattern and the donate their outer electron to the **"sea of delocalised electrons".** These electrons are free to move. The 2D structure of metallic bonding looks like this:



This would be the structure of a group 1 metal like sodium, if it were a group 2 metal like magnesium then the charge on the ions would be Mg^{2+} .

Properties of Metals

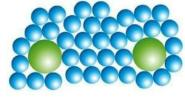
Metals are **good conductors of electricity**, due to the delocalised electrons, which can carry the electric charge. Metals are also **good conductors of heat** as the free electrons can transfer the heat energy through the metal.

Metals are also **malleable** (bendy) as the layers of ions can easily slide over one another. This means that many pure metals are too soft for uses such as building.

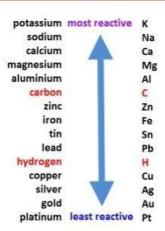
| Key Terms | Definitions |
|-------------------------|---|
| Metallic Bonding | A type of bonding which occurs only in metals |
| Alloy | A mixture of 2 or elements, one of which is a metal (the other element may be metal or non metal) |
| Delocalised electron | An electron that is not attached to an atom |
| Malleable | The ability of a material to be bent into shape. |

Alloys

Alloys are mixtures of **2 or more elements, one of which is a metal.** Examples of alloys include brass and steel. Metals are alloyed so that the regular structure of metals is changed and the layers of ions can no longer slide over one another; therefore making it much stronger.



Reactivity of metals When a metal reacts it **forms a positive ion.** The easier it is for a metal to form a positive ion, the more reactive it is. This is shown in the reactivity series; you should memorise the position of different elements:




| Chemistru Knowle | adae Organiser | | Key Terms | Definitions |
|---|----------------|-------------------------|---|-------------|
| <u>Chemistry Knowledge Organiser</u> <u>C3 - Structure and bonding</u> | | Giant Covalent | Giant covalent structures contain a lot of non-metal atoms, each joined to adjacent atoms by covalent bonds | |
| Giant Covalent Compounds In a giant covalent structure all atoms are bonded to each other by strong covalent bonds. Giant covalent compounds have a high melting point because many strong covalent bonds need to be broken and this requires a lot of energy. | | Delocalised electron | An electron that is not attached to an atom | |
| | | Allotrope | Different forms of the same element for example diamond and graphite are allotropes of carbon | |
| There are three examples you need to know, diamond, graphite and silica (see table below) | | Macromolecule | A molecule which contains many atoms | |
| | | | | |
| Substance | Diagram | Description | | Properties |

| Substance | Diagram | Description | Properties |
|-----------|---------|--|--|
| Diamond | | Each carbon is covalently bonded to four other carbons | Very hard, very high melting point, due to strong covalent bonds. Does not conduct electricity – no free electrons/ions. |
| Graphite | | Each carbon is covalently bonded to 3 other carbons, there are weak (non covalent) bonds between the layers. | High melting point, conductor of electricity due to delocalised electrons which can carry a charge. Slippery as layers can slide over each other |
| Silica | | Every silicon atom is bonded to 2 oxygen atoms and vice versa | High melting point |

Graphene and Fullerenes

There are other forms of carbon which have been discovered recently: graphene is a single layer of graphite so it is 1 atom thick. Fullerenes are molecules of carbon with hollow shapes. The most famous example is Buckminsterfullerene (C_{60}). Fullerenes have use in drug delivery and as catalysts. Carbon nanotubes are cylinder shaped fullerenes, these are strong and are excellent conductors of both heat and electricity.







<u>Chemistry Knowledge Organiser</u> C3 - Structure and bonding – triple students only

Nanoparticles

Nanoparticles have a diameter **between 1 nm and 100 nm**, this means they are only a few hundred atoms in size. There is a field of Science known as nanoscience which is dedicated to the study of nanoparticles.

Nanoparticles are smaller much **than coarse particles**, which have a diameter between 1×10^{-5} m and 2.5×10^{-6} m. They are also smaller than **fine particles**, which are defined as having a diameter of 100 and 2500 nm.

Nanoparticles have an **extremely large surface area to volume ratio**, this gives them a variety of useful properties.

Uses of nanoparticles

The high surface area to volume ratio means nanoparticles will make excellent catalysts, see more on this in the rate of reaction topic.

Nanoparticles also have many potential applications in medicine for example:

- The targeted delivery of drugs- they are more easily absorbed into the body and therefore could be use to deliver drugs to specific tissues.
- Making synthetic skin

Nanoparticles are also used in the following items:

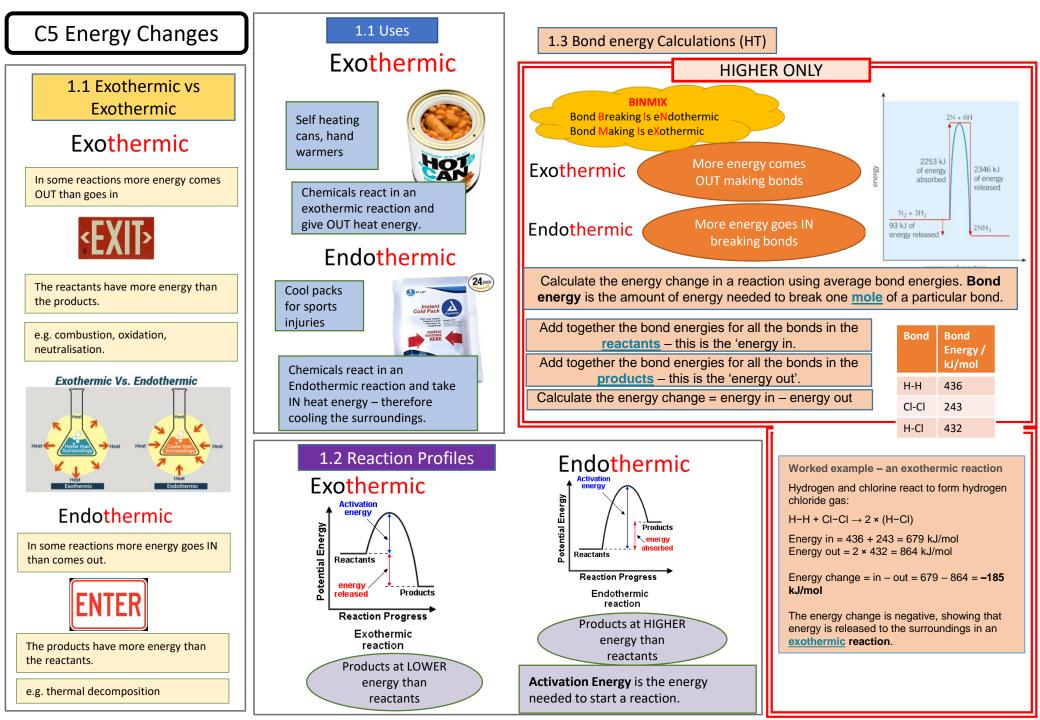
- Silver nanoparticles have antibacterial properties. These can be used in things like clothing, deodorants and surgical masks.
- Some nanoparticles are electrical conductors, these can be used to make components in very small circuit boards.
- Nanoparticles are also used in cosmetics, to make them less oily
- Nanoparticles are also used in sun creams, they provide better protection from UV than conventional sun creams. They also provide better skin coverage.

| Key Terms | Definitions |
|---------------------------------|--|
| Nanoparticles | A particle between 1nm and 100nm in diameter. |
| Surface area to volume ratio | The surface area of a substance divided by the volume. |
| Nanometre | A unit of measurement: 1x10 ⁻⁹ m |
| Catalyst | A substance which speeds up a reaction, without being used up. |

Dangers on Nanomaterials

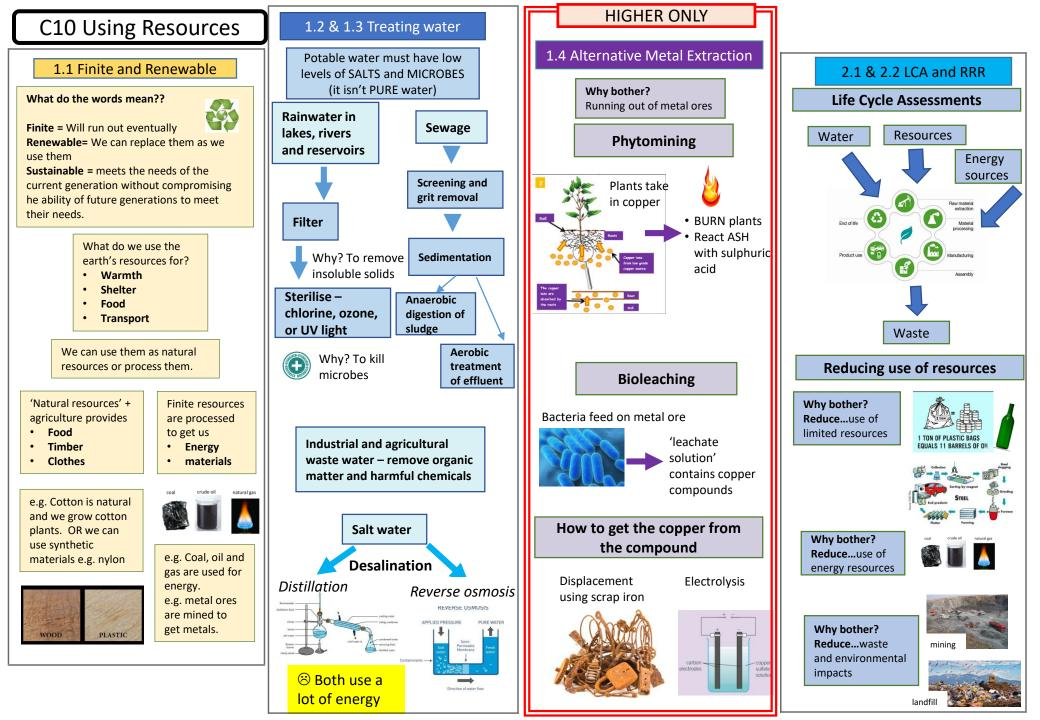
The long term affects of nanomaterials on the body have not been well researched. For example when using suncream, nanoparticles are absorbed through the skin. The affects of long term exposure to these has not been well researched.

Some people believe anything containing nanoparticles should be clearly labelled.



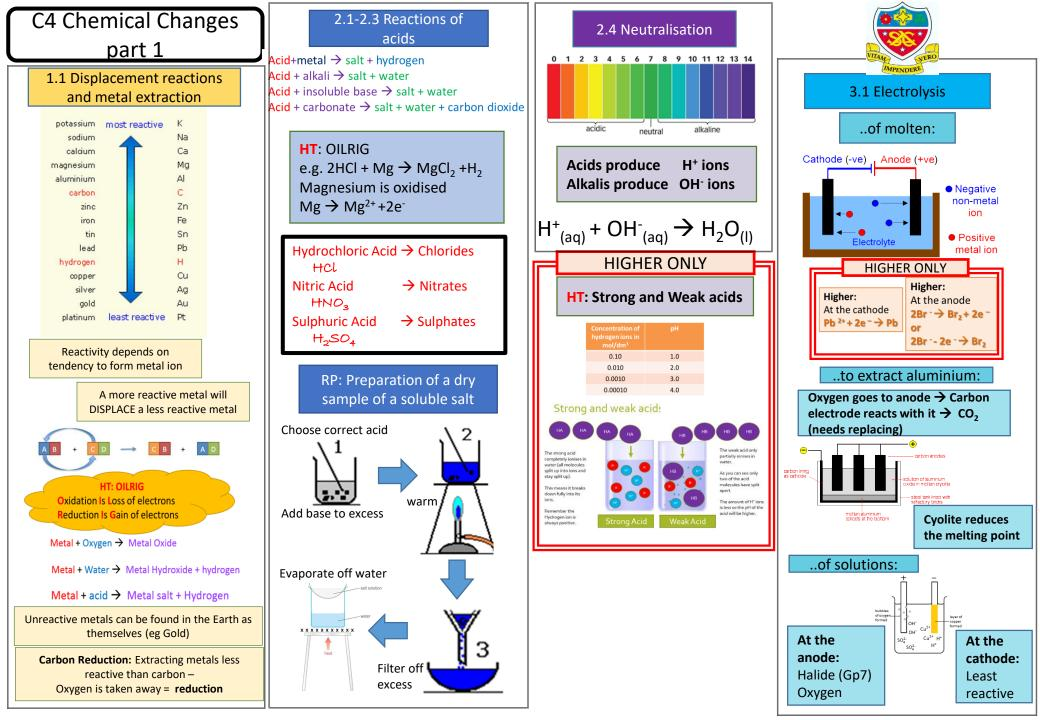
| 1. | What is an exothermic reaction? |
|----|--|
| 2. | State examples and uses of exothermic reactions |
| 3. | What is an endothermic reaction? |
| 4. | State examples and uses of endothermic reactions |
| 5. | Define activation energy |
| 6. | Draw and label the reaction profile for an exothermic reaction |
| 7. | Draw and label the reaction profile for an endothermic reaction |
| 8. | HT ONLY – Describe an exothermic reaction in terms of bond energies |
| 9. | HT ONLY – Describe an endothermic reaction in terms of bond energies |

| Exothermic | Reaction where thermal energy is transferred from the chemicals to |
|------------------|--|
| reaction | the surroundings and so the temperature increases |
| Endothermic | Reaction where thermal energy is transferred from the surroundings to |
| reaction | the chemicals and so the temperature decreases |
| Activation | The minimum energy particles must have to react – measured on an |
| energy | energy diagram from the level of the reactants to the peak of the line |
| Reaction Profile | A diagram that shows how the energy changes during a chemical |
| Reaction Prome | reaction from reactants to products |
| Enorgy Change | Always measured on the energy diagram from the level of the |
| Energy Change | reactants to the level of the products |



| 1 | What is a finite resource? (also called non-renewable resources) | | |
|--------------------|--|---|--|
| 2. | What is a renewable resource? | | |
| 3 | What is potable water? | | |
| 4 | State the sterilising agents use to make water potable in the UK | | |
| 5 | What is desalination? | | |
| 6 | Describe the process of distillation | | |
| 7 | Describe the process of reverse osmosis | | |
| 8 | State the stages in waste water treatment | | |
| 9 | HT ONLY – Describe phytomining | | |
| 10 | HY ONLY – Describe bioleaching | | |
| 11 | What is a life cycle assessment (LCA)? | | |
| Finite r | esource | A resource that cannot be replaced once it has been used. | |
| Renewable resource | | A resource that we can replace once we have used it. | |

| Time resource | A resource that cannot be replaced once it has been used. |
|----------------------------|--|
| Renewable resource | A resource that we can replace once we have used it. |
| Sustainable development | Using resources to meet the needs of people today without preventing people in the future from meeting theirs. |
| Life cycle assessment | An examination of the impact of a product on the environment throughout its life. |
| Value judgement | An assessment of a situation that may be subjective, based on a persons opinion and / or values. |
| Desalination | Process to remove dissolved substances from sea water to make it potable |
| Ore | A rock from which a metal can be extracted for profit. |
| Phytomining | The use of plants to absorb metal compounds from soil as part of metal extraction. |
| Bioleaching | The use of dilute acid to produce soluble metal compounds from insoluble metal compounds. |
| Leachate | A solution produced by leaching or bioleaching. |
| Aerobic digestion | Process used to treat the effluent from sewage – requires oxygen |
| Potable water | Water that is safe to drink |
| Reverse osmosis | Process used to remove salt from sea water – uses lots of energy because a high pressure is needed |
| Distillation | Process used to create potable water from sea water by heating it to evaporate and then condensing it. Uses lots of heat energy. |
| Anaerobic digestion | Process used to treat the sludge from sewage in the absence of oxygen |
| Disinfection | Process used to kill microbes to make water safe to drink (UV light or chlorine are often used) |
| Screening | Removal of large solids |
| Sedimentation | Removal of small solids by letting them settle |



| What is produced when metals react with oxygen? Give an example | | |
|---|---|--|
| What happens to a metal when it reacts with different substances? | | |
| How are unreactive metals found? | | |
| How are metals less reactive than carbon extracted? | | |
| How are metals more reactive than carbon extracted? | | |
| What are oxidation and reduction reactions? | | |
| Describe electrolysis | | |
| Which ion moves to which electrode in electrolysis? | | |
| Draw an labelled diagram of the set up needed for simple electrolysis | | |
| What is produced when a metal reacts with an acid? | | |
| | | |
| What makes a chemical an acid? | | |
| State the general equation for the reaction between an acid and an alkali | | |
| Describe the steps to make a soluble salt | | |
| ivity series | An arrangement of metals in order of reactivity | |
| cement on | Reaction where a more reactive element takes the place of a less reactive element in a compound | |
| tion | A reaction in which a substance loses electrons (gains oxygen) | |
| tion | Reaction in which a substance gains electrons (loses oxygen) | |
| | A rock from which a metal can be extracted for profit | |
| | Solution with a pH less than 7; produces H^+ ions in water | |
| | Solution with a pH more than 7; produces OH ⁻ ions in water | |
| bus | Dissolved in water | |
| g acid | Acid in which all the molecules break into ions in water | |
| acid | Acid in which only a small fraction of the molecules break into ions in water | |
| | A solution in which there is a small amount of solute dissolved | |
| ntrated | A solution in which there is a lot of solute dissolved | |
| alisation | A reaction that uses up some or all of the H^+ ions from an acid | |
| olysis | Decomposition of ionic compounds using electricity | |
| olyte | A liquid that conducts electricity | |
| arge | Gain or lose electrons to become electrically neutral | |
| electrodes | Electrodes that allow electrolysis to take place but do not react themselves | |
| | What hap How are u How are n What are Describe e Which ion Draw an la What is pr What mak State the Describe t vity series cement on tion tion tion tion tion tion tion | |